

GOVERNMENT OF KARNATAKA

DEPARTMENT OF HEALTH & FAMILY WELFARE

COVID-19

MEDIA BULLETIN

DATE: 09.02.2023

The first case of Corona Virus infection, which has caused a pandemic resulting in catastrophic health implications and human miseries throughout the globe, was detected in state on 08.03.2020. It was a case of international traveler returning to Bengaluru Urban.

A robust surveillance system with elaborate contingency plan is in place for limiting the spread of the disease.

In the fight against COVID-19 pandemic an effective intervention in the form of COVID vaccination has been implemented in Karnataka since January 16th 2021 as per Government of India operational guidelines.

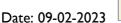
The state is addressing the ongoing challenge of COVID 19 through the 5 pillars of Management i.e., "Test- Track- Treat- Vaccinate and Adherence to COVID Appropriate Behaviour".

1	Today's Discharges	18
2	Total Discharges	4032703
3	Today's Tests Conducted	6502
4	Total Tests Conducted	70065194
5	New Cases Reported Today (08.02.2023, 00:00 to 23:59)	21
6	Total Active Cases	111
7	Today's Deaths Reported	0
8	Total Covid Deaths	40267
9	Total Positive Cases	4073123
10	Positivity Rate for the day (08.02.2023, 00:00 to 23:59)	0.32%
11	Weekly Total Positivity Rate [#]	0.42%
12	Case Fatality Rate (CFR) for the day (08.02.2023, 00:00 to 23:59)	0.00
13	Weekly Case Fatality Rate [#]	0.00

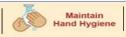
From 03-02-2023 to 09-02-2023

		CUMULATIVE						
SI. No	Intl Airport	No of Intl flights	No of passengers	Passenger tested	Result Recived	Positive Reports	Positive (Feb - 2023)	Positive since 2020
1	Bengaluru	31	4867	122	116	1	04	3615
2	Managaluru	4	657	14	0	0	0	678

	Particulars	Cumulative
Α	Total Passengers screened at Air ports	2363100
В	Total Passengers tested at Airports	73059









COVID-19 Vaccination coverage report as on 09.02.2023 (3:30 PM) Source: CoWIN Portal district wise report									
	Day 754 (till 3:30 PM)	Cumulative (16.01.2021 to 09.02.2023)							
Achievement of HCW 1st dose	O	766653							
Achievement of HCW 2nd dose	0	767122							
Achievement of HCW Precaution Dose	42	545156							
Achievement of FLW 1st dose	0	946407							
Achievement of FLW 2nd dose	1	949615							
Achievement of FLW Precaution Dose	16	610630							
Achievement of 12-14 years 1st dose	2	2325084							
Achievement of 12-14 years 2nd dose	1	2150508							
Achievement of 15-17 years 1st dose	0	2816366							
Achievement of 15-17 years 2nd dose	2	2719767							
Achievement of 18-44 years 1st dose	22	29396173							
Achievement of 18-44 years 2nd dose	109	29575514							
Achievement of 44-59yrs 1st dose	7	11601211							
Achievement of 44-59yrs 2nd dose	50	11776532							
Achievement of above 60 years 1st dose	1	7321543							
Achievement of above 60 years 2nd dose	4	7450817							
Achievement of 18+ years Precaution Dose	2053	6709489							
Achievement of 60+ years Precaution Dose	219	3711022							
Achievement of > 45 years 1st dose	8	18922754							
Achievement of > 45 years 2nd dose	54	19227349							
Total 1st dose administered	32	55173437							
Total 2nd dose administered	167	55389875							
Total Precaution Doses administered	2330	11576297							
Total Achievement	2529	122139609							
Severe AEFIs	0	2							
Serious AEFIs	0	23							

LABORATORY DATA

Test done details -08-02-2023

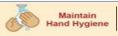
Date	Rapid Antigen Detection Test	RT PCR & Other methods	Total Test		
Today	2134	4368	6502		
Cumulative Total (For 2023 till today)	112921	221725	334646		
Cumulative Total (For 2022)	3165442	9977684	13143126		
Cumulative Total (For year 2021)	6954678	35436679	42391357		
Cumulative Total (for year 2020)	3726803	10469262	14196065		
Cumulative Total (Tilldate)	13959844	56105350	70065194		

	G	enome Se	quencing C	OVID -19	Variants id	lentified	till date.			
SI.		March 20	21- Dec-2021	Jan-2022	!- Dec-2022		Jan-23	Grand Total		
No.	VoC/VoI	VOC % reported contribution		VOC reported	% contributio	VOC reported	% contribution	VOC reported	% contribution	
1	Alpha	156	3.50%	-	-	•		156	0.80%	
2	Beta	8	0.20%	-	-	-		8	0.04%	
3	Delta & its Sublineages	4027	90.70%	599	4.02%			4626	23.76%	
4	Others (ETA/kappa/ pango)	184	4.10%	961	6.45%	77	53.47%	1222	6.27%	
5	Omicron of Which	66	1.50%	13319	89.50%	67	46.52%	13452	69.11%	
5a	BA 1.1.529	62	93.90.%	1809	13.58%	2	2.98%	1873	13.92%	
5b	BA1	4	6.10%	132	0.99%			136	1.01%	
5c	BA2	-		9804	74.53%	5	7.46%	9909	73.66%	
5d	BA3	-	-	19	0.14%			19	0.14%	
5e	BA4	-	-	102	0.76%	0		102	0.75%	
5F	BA5	-	-	1132	8.49%		<u> </u>	1132	8.41%	
	(i) XBB			221	1.65%	60	89.55%	221	1.61%	
	Total	4441		14879		144		19464		

^{*}Data received from SSU.









Programmatic Updates

Mental Health Counselling Data (held on 08.02.2023)

No of patients counselled	Cumulative No of patients counselled
19	2807868

1	Karnataka has operationalised State Control Room & District Control Room for real time monitoring, address
	COWIN portal issues, AEFI queries and media scanning.
02	"Corona Watch" Mobile AP-P- can be downloaded from https://covid19.karnataka.gov. in In this app you can see
	the spots visited by Positive Patients up to 14 days Prior to testing Positive. Also, it shows the nearest First
	Respondent Hospitals and Helpline numbers.
03	During the COVID-19 lockdown period, for assisting public on fever, cold, cough & respiratory Problems
	a unique helpline Number 14410 called "Apthamitra" has been started by Government of Karnataka. 210 lines
	have been reserved for receiving calls of COVID-19.
04	To know the Result of the Covid test using SRF ID, please followthe link-
	https://www.covidwar.karnataka.gov.in/service1

Appeal to Public: Any individual who has been in personal contact with COVID-19 infected person must remain in Home Isolation irrespective of having any symptoms or not. Also, should self-notify if symptomatic to nearest Government Hospital or free call "Aptamitra" Helpline 14410. Follow COVID appropriate behavior such as maintain personal hygiene, wear mask covering both nose and mouth, use tissue paper/handkerchief while coughing or sneezing, frequently wash hands with soap and water or use hand sanitizer, maintain social distance and avoid attending mass social gatherings etc.,

Help us to Help you ←------Stay Home, Be Safe
Let us fight COVID-19 together

All the Guidelines and Advisories are available at State Health and Family Welfare Department Website:

https://karunadu.karnataka.gov.in/hfw/kannada/Pages/covid-19.aspx

Govt. of Karnataka Official COVID-19 Information Website:

http://covid19.karnataka.gov.in

Date: 09-02-2023

COVID-19 Vaccination Program Information:

	District wise COVID-19 vaccination coverage																				
_					Cı	umulat	ive till	10000	CONTROL OF	S 100	TO THE PERSON NAMED IN	80000	2. 300000	overage i	in CoWII	N Portal)					
	District	Achievem	ent Health C	are Worker	Achievem	ent Front Li	ne Worker		ent of 12-14 ears		ent of 15-17 ars		ent of 18-44 ears	Achievement	of 45+ years	Achievement of 18+ years	Achievement of 60+ years		Total Ac	hievement	
SI.No.		1st Dose	2nd Dose	Precaution Dose	1st Dose	2nd Dose	Precaution Dose	1st Dose	2nd Dose	1st Dose	2nd Dose	1st Dose	2nd Dose	1st Dose	2nd Dose	Precaution Dose	Precaution Dose	1st Dose	2nd Dose	Precaution Dose	Total Doses Administered
1	BBMP	210431	207280	99766	382051	373679	146709	297422	254480	361852	356083	5758815	5673568	2678525	2645436	844592	402621	9689096	9510526	1493688	20693310
2	Belagavi	44528	44845	38293	69155	69213	56498	188091	177662	232788	227724	2093246	2142160	1438683	1477868	408588	292395	4066491	4139472	795774	9001737
3	Mysore	40382	40875	27151	36042	36593	21804	109409	108266	135339	134858	1389157	1409771	1035511	1056068	509286	216948	2745840	2786431	775189	6307460
4	Bellary	22180	22599	20199	21523	21523	14632	126598	119998	157176	151503	1304881	1325509	749173	770577	404790	142770	2381531	2411709	582391	5375631
5	Tumkur	22971	23071	19934	20666	21978	14541	90168	81739	100682	97151	1077507	1079287	914908	928241	185984	113582	2226902	2231467	334041	4792410
6	Kalaburgi	23725	24007	14424	25977	26078	17282	120383	105082	151095	129137	1159555	1183566	658624	685824	154611	77833	2139359	2153694	264150	4557203
7	Vijayapura	16706	16991	12781	27566	27575	23902	100525	98473	118089	106921	1036558	1015798	640368	645098	253923	124411	1939812	1910856	415017	4265685
8	Dakshina Kannada	50266	48863	30218	14149	14562	12268	71765	67971	96010	95114	946330	955098	707647	712637	115331	89884	1886167	1894245	247701	4028113
9	Dharwad	22160	22259	19827	18317	18856	20101	74375	64792	84028	79647	902948	908847	567542	583075	186568	94079	1669370	1677476	320575	3667421
10	Hassan	17500	17788	14430	18297	18898	13927	51464	49004	60606	58282	734311	741692	610340	623356	239595	186418	1492518	1509020	454370	3455908
11	Bagalkot	18111	18325	14014	26216	26195	14262	81930	71988	93039	88739	841115	838685	538130	544651	147718	91830	1598541	1588583	267824	3454948
12	Mandya	15343	15590	14152	14442	15038	13655	54427	51484	60344	59909	691623	715261	633306	653055	254385	187866	1469485	1510337	470058	3449880
13	Raichur	14963	15297	13449	11493	11952	12244	86775	82066	82595	81068	874102	882354	465393	475556	206934	78310	1535321	1548293	310937	3394551
14	Bangalore Urban	35048	34254	21030	28908	30726	29184	56462	50752	62380	61654	950209	931688	388661	378077	230361	66252	1521668	1487151	346827	3355646
15	Chitradurga	13633	14283	14926	30005	29676	33502	60740	54835	75408	73273	701026	706883	541263	549511	166037	134435	1422075	1428461	348900	3199436
16	Shimoga	23172	22800	14405	18198	18050	9740	58274	49861	72266	70070	736030	731615	555689	562897	166904	81242	1463629	1455293	272291	3191213
17	Bidar	13603	13864	11780	22583	22960	16998	73134	67095	87232	85291	739640	764311	487462	510320	117466	79172	1423654	1463841	225416	3112911
18	Davanagere	15959	15944	11748	15943	16331	8424	54102	53396	79832	79130	697429	705371	519648	532566	198488	103060	1382913	1402738	321720	3107371
19	Kolar	14830	15157	13878	17451	18127	19243	55059	51971	76044	72652	721707	750053	452199	470947	204212	130735	1337290	1378907	368068	3084265
20	Haveri	9738	9896	8819	9053	9505	8477	59515	59135	76739	73329	727793	730010	460341	471159	128549	77299	1343179	1353034	223144	2919357
21	Koppal	10231	10364	11131	12269	12634	12547	67181	66478	84049	82476	626507	621332	355389	366640	213340	90153	1155626	1159924	327171	2642721
22	Uttar Kannada	15452	15548	13495	11067	11394	9333	44645	44058	57304	56262	575223	578275	472860	482341	131428	95681	1176551	1187878	249937	2614366
23	Udupi	24295	24330	19030	7315	7576	6916	35901	35876	49362	48965	510660	506901	463478	463261	146959	149997	1091011	1086909	322902	2500822
24	Chikkaballapur	9716	9921	9147	10770	11066	8874	44788	43144	59063	58221	546842	546750	417652	425497	200090	95205	1088831	1094599	313316	2496746
25	Yadgir	6255	6430	6433	17768	17816	12801	63198	52338	63322	58143	529628	547831	290156	306072	184143	59924	970327	988630	263301	2222258
26	Bangalore Rural	11354	11622	10571	17601	18589	16416	39917	37791	41386	40119	513248	553632	297419	298338	165756	54406	920925	960091	247149	2128165
27	Ramanagara	9262	9593	9106	12908	13422	13476	34080	31281	40087	38895	450501	463213	357906	365748	140828	121132	904744	922152	284542	2111438
28	Chikamagalur	10132	10319	8757	7874	8249	4976	33889	33572	42414	42261	423084	435203	379090	383993	131137	76231	896483	913597	221101	2031181
29	Gadag	10371	10528	9201	8980	9233	7034	41930	38755	59185	57720	487438	480967	313460	317797	89455	62201	921364	915000	167891	2004255
30	Chamarajanagar	7992	8112	7255	7017	7222	6481	30428	28833	32327	31756	427974	419891	351596	357697	114833	93019	857334	853511	221588	1932433
31	Kodagu	6344	6367	5806	4803	4899	4383	18509	18332	24323	23414	221086	229992	180335	183046	67198	41931	455400	466050	119318	1040768
	Total	766653	767122	545156	946407	949615	610630	2325084	2150508	2816366	2719767	29396173	29575514	18922754	19227349	6709489	3711022	55173437	55389875	11576297	122139609











	Districtwise Abstract of COVID-19									
SI. No	District Name	Today's Positives	Total Positives	Today's Discharges	Total Discharges	Total Active Cases	Today's Reported Covid Deaths	Total Covid Deaths	Death due to Non-Covid reasons	
1	Bagalakote	0	41209	0	40840	0	0	369	0	
2	Ballari	1	117396	0	115606	1	0	1787	2	
3	Belagavi	0	101831	0	100823	0	0	1006	2	
4	Bengaluru Rural	0	80386	0	79473	1	0	912	0	
5	Bengaluru urban	9	1877632	11	1860569	72	0	16990	1	
6	Bidar	0	30057	0	29633	0	0	420	4	
7	Chamarajanagara	0	44381	0	43842	0	0	528	11	
8	Chikkaballapura	0	56178	0	55712	3	0	462	1	
9	Chikkamagaluru	0	58084	0	57677	0	0	407	0	
10	Chitradurga	0	46601	0	46359	0	0	242	0	
11	Dakshina Kannada	0	137196	1	135334	0	0	1852	10	
12	Davanagere	0	58183	1	57553	2	0	628	0	
13	Dharwada	1	86395	0	84978	1	0	1409	7	
14	Gadag	0	30698	0	30359	0	0	339	0	
15	Hassana	2	145838	2	144524	3	0	1309	2	
16	Haveri	0	27228	0	26554	0	0	674	0	
17	Kalaburagi	0	77653	0	76762	0	0	891	0	
18	Kodagu	0	50875	0	50516	4	0	354	1	
19	Kolara	3	64229	1	63559	3	0	667	0	
20	Koppala	0	41591	0	41046	0	0	545	0	
21	Mandya	0	102458	1	101746	0	0	712	0	
22	Mysuru	0	234006	0	231426	7	0	2573	0	
23	Raichuru	0	46330	0	45958	3	0	369	0	
24	Ramanagara	0	31328	1	30979	0	0	349	0	
25	Shivamogga	1	84684	0	83532	6	0	1145	1	
26	Tumakuru	0	160878	0	159655	0	0	1223	0	
27	Udupi	0	96458	0	95907	1	0	550	0	
28	Uttara Kannada	4	72046	0	71223	4	0	819	0	
29	Vijayapura	0	41233	0	40711	0	0	522	0	
30	Yadagiri	0	30025	0	29814	0	0	211	0	
31	Others*	0	36	0	33	0	0	3	0	
	Total	21	4073123	18	4032703	111	0	40267	42	













Annexure – I

			Today's Discharges
Sl.No	District Name	Total	Patient Number*
1	Bagalakote	0	0
2	Ballari	0	0
3	Belagavi	0	0
4	Bengaluru Rural	0	0
5	Bengaluru Urban	11	4129326 4129420 4129394 4129436 4129442 4129447 4129428 4129446 4129435 4129478 4129521
6	Bidar	0	0
7	Chamarajanagara	0	0
8	Chikkaballapura	0	0
9	Chikkamagaluru	0	0
10	Chitradurga	0	0
11	DakshinaKannada	1	4129371
12	Davanagere	1	4129401
13	Dharwada	0	0
14	Gadag	0	0
15	Hassana	2	4129437 4129438
16	Haveri	0	0
17	Kalaburagi	0	0
18	Kodagu	0	0
19	Kolara	1	4129432
20	Koppala	0	0
21	Mandya	1	4129449
22	Mysuru	0	0
23	Raichuru	0	0
24	Ramanagara	1	4129439
25	Shivamogga	0	0
26	Tumakuru	0	0
27	Udupi	0	0
28	Uttara Kannada	0	0
29	Vijayapura	0	0
30	Yadagiri	0	0
	Total	18	

^{*} Patient numbers are State P Code

Annexure - 2

No COVID-19 Death reported today.

